Keep this booklet handy for your reference.

Nagaoka City A Guide to Classification and Disposal of Trash and Recyclable Materials

A Guide to Classification and Disposal of Trash and Recyclable Materials pp. 2 - 3 Food Scraps p. 4 Burnable Trash p. 5

Fees Required



0

Let's keep our community, Nagaoka, clean by reducing and separating trash properly.

Cans

Nagaoka City's Environmentally-Friendly Characters Peggy-Chan and His Family

What each of us can do is to join... the 3 "R"s campaign.

Try to reduce trash and wasted recyclable materials.



Avoid generating unnecessary trash and acquiring unnecessary items.



Bring your own shopping bag and purchase commodities that can be refilled or that are not heavily wrapped. Think about your trash before throwing it out.





Give away items you don't need to people who need them.

Separate your trash properly before putting it out.



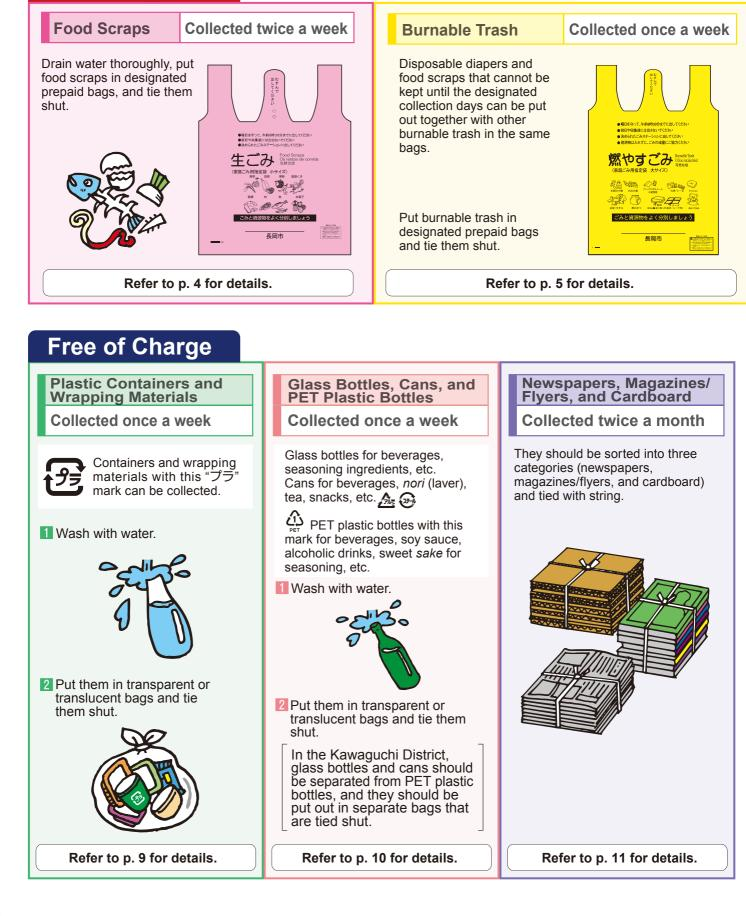


Separate recyclable materials from other trash.

Food Scraps	p. 4
Burnable Trash	p. 5
Non-Burnable Trash	pp. 6 - 7
Large-Sized Trash	p. 8
Plastic Containers and Wrapping Materials	p. 9
Glass Bottles, Cans, and PET Plastic Bottles	p. 10
Newspapers, Magazines/ Flyers, and Cardboard	p. 11
Used Clothing and Pieces of Cloth	p. 12
Twigs, Leaves, and Grass	р. 13
Spray Cans, Flammable Items, and Hazardous Items	pp. 14 - 15
Recyclable Material Collection at Key Collection Sites	р. 16
Trash That Cannot Be Handled by the City	pp. 17 - 18
Nagaoka City Authorized Trash-Collecting Dealers	p. 19

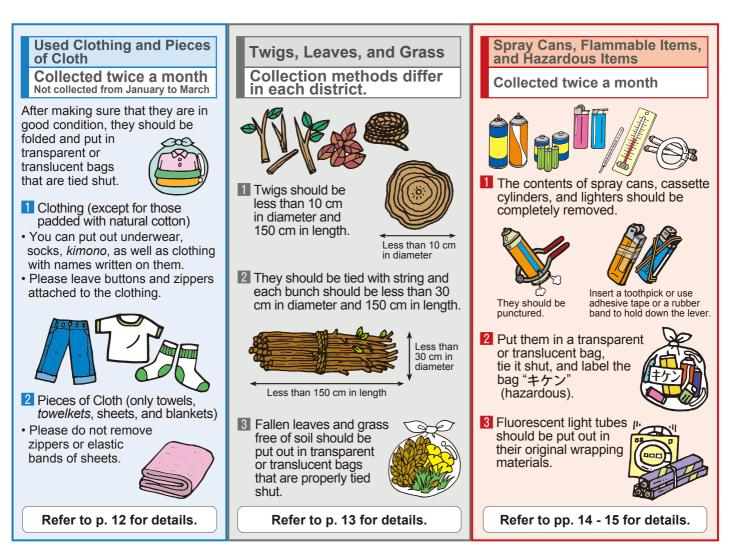
AGuide to Classification and Disposal of Trash and Recyclable Materials

Fees Required









Food Scraps



Designated Prepaid Bag for Food Scraps (pink and translucent)

Size	Price (10 bags)	
Small (approx. 10 liters)	¥100	
Extra Small (approx. 5 liters)	¥50	
Extra Extra Small (approx. 2 liters)	¥20	



Designated prepaid bags for food scraps can be purchased at retail stores with this sign.

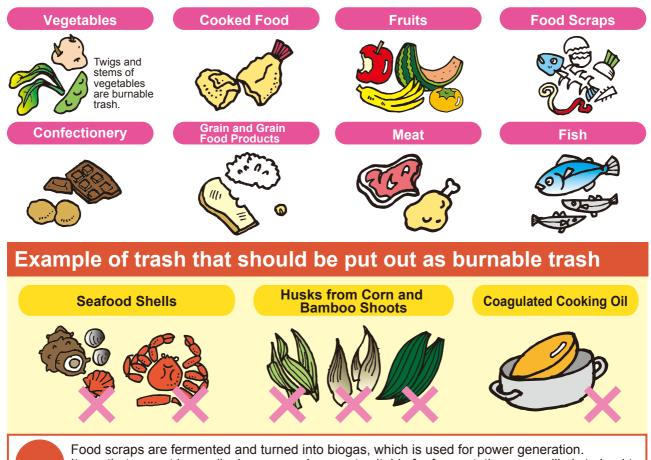
How to Put Out Food Scraps

- Food Scraps should be put out in designated prepaid bags for food scraps that are tied shut. They should be put out at your assigned trash collection site by 8:30 a.m. on the designated collection days.
- Food scraps in straining nets and transparent or translucent plastic bags can be put in designated prepaid bags for food scraps.
- Food scraps should not be wrapped in paper because paper interferes with fermentation.
- * If you are not sure whether your trash can be put out as food scraps or burnable trash, put it out as burnable trash.



Drain water thoroughly.

Typical Food Scraps



Why? Items that cannot be easily decomposed, are not suitable for fermentation, or are likely to lead to the breakdown of machinery should be put out as burnable trash.

Designated Prepaid Bag ♣ 圖 前 for Burnable Trash (yellow and translucent) Price Size (10 bags) 販 売 店 燃やすごみ Large (approx. 40 liters) ¥520 Medium (approx. 25 liters) ¥320 Designated prepaid bags Small ごみと資源物をよく分別しましょう ¥130 (approx. 10 liters) for burnable trash can be purchased at retail stores Extra Small 長岡市 ¥60 with this sign. (approx. 5 liters) How to Put Out Burnable Trash Burnable trash should be put out in designated prepaid bags for burnable trash that are tied shut. They should be put out at your assigned trash collection site by 8:30 a.m. on the designated collection day. Typical Burnable Trash **Disposable Diapers Unclean Paper** Putting out disposable diapers on collection days for food scraps Put out disposable diapers Processed Paper Products, Water-Proof Paper Cartons, Paper Products, etc. in prepaid bags for burnable trash and circle the picture STER Photographs Ē of the diaper. 20 紙おさ •4254/9-17.1 •42270258 Stickers Sticker sheets Paper cups Paper plates Water-proof paper cartons and Paper products 燃やすごみ * Urine pads and sanitary napkins • Water-proof paper products or aluminum foil-coated paper products should be put out as burnable trash even if they have the mark. • It is advised that you take your milk cartons to collection boxes that are set up in retail stores or supermarkets. can also be put out with disposable diapers. Other æ Diaper contents should be burnable trash cannot be put in 長向市 flushed down a toilet these bags Stems or vines of produce from Cigarette Butts and Sparklers **Cat/Pet Litter Bamboo Skewers** Chestnut Burrs home vegetable gardens, like those of edamame (green soybeans) or Solid waste Break the tips. Cigarette butts, shiso (beefsteak plants) should be flushed sparklers, and ashes should be down a toilet. soaked in water before you put out them as Seafood Shells Husks from Corn and Bamboo Shoots Coagulated Cooking Oil Disposable Pocket Warmers, Drying Agents, Cooling Agents, Video Tapes, and Cassette Tapes Plastic cases for cassette and video tapes are non-burnable Ole tràsh Wooden Boards (for tree supports in winter, etc.), Square Lumber, and Wooden Rods Food Scraps These items are classified as burnable trash because they may cause technical handling difficulties at trash disposal facilities. 0 Try to put out Less than 000 Less than 50cm food scraps on the designated Square lumber and wooden rods should be cut into collection days for food scraps. pieces less than 5cm in diameter and 50cm in length and put into designated prepaid bags. Q &. How to dispose of medical waste from home Q Can futon bed quilts and blankets be folded or rolled up and put out in designated Pen-Style Self-Injection Needles They should be put out in prepaid bags for burnable trash and Needles Needle cases should be put should be prepaid bags for burnable trash? put out in out in plastic marked with (E) 燃やすごみ If you put them out as burnable containers with needle * They can be put out with other burnable trash, you must cut them into 医) 50-centimeter square pieces. trash. Otherwise futon bed quilts may get IV and Other Medical Drip Bags and Tubes tangled in the machines at trash treatment facilities, causing mechanical damage. If you can't cut The liquid should Wrap them in Only pen-style self-injection needles and liquid drip bags & tubes can be put out at the city's trash collection sites. Please contact your regular medical clinics for disposal of other medical waste. be thoroughly newspaper. drained. them into square pieces, you need to ask for them to be picked up as Ö large-sized trash.

Burnable Trash

Collected once a week

Non-Burnable Trash



Designated Prepaid Bag for Non-Burnable Trash (blue and translucent)			
Size Price (10 bags)			
Extra Large (approx. 50 liters)	¥650		
Medium (approx. 25 liters)	¥320		
Small (approx. 10 liters)	¥130		
Extra Small (approx. 5 liters)	¥60		



Collected twice a month

How to Put Out Non-Burnable Trash

Non-burnable trash should be put in designated prepaid bags for non-burnable trash that are tied shut. They should be put out at your assigned trash collection site by 8:30 a.m. on the designated collection day.

How to Put Out Hazardous Items

Hazardous items such as knives and glass products should be wrapped in paper and put in designated prepaid bags for non-burnable trash. They should be labeled "キケン"(hazardous) or "ワレモノ" (broken/fragile). * They can be put out with other non-burnable trash.





* Apply for large-sized trash collection service for dehumidifiers.



The following items cannot be put out as non-burnable trash. Put them out as Spray Cans, Flammable Items, and Hazardous Items.

Portable Gas Cylinders, Spray Cans, and Lighters

Fluorescent Light Tubes (unbroken)

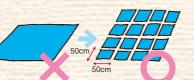
Small Chargeable Batteries (lithium-ion batteries, nickel-cadmium batter and nickel-metal hydride batteries) If these items are compacted in a trash-collection vehicle, they may explode and a fire may break out.

These hazardous items should be properly separated and put out as Spray Cans, Flammable Items, and Hazardous Items.

For further detailed information, refer to pages 14 and 15.

Q Can carpets, rugs, and ground sheets be folded and put out in a designated prepaid bag for non-burnable trash?

No. When putting these items out as non-burnable trash, they should be cut into 50-centimeter square pieces or smaller.



Otherwise, they can get tangled in trash disposal machines, causing the machines to break down. If it is not possible to cut them into pieces, apply for large-sized trash collection service.

Q Can large-sized trash be put out in a prepaid bag with another prepaid bag covering the top?

No. The city only collects trash put in a single designated prepaid bag. Apply for large-sized trash collection service for trash that cannot be put in a designated prepaid bag.



These items should be put out as large-sized trash.

Q If an umbrella doesn't completely fit in a designated prepaid bag, can I still put it out in that bag?

An umbrella in a medium-sized or larger designated prepaid bag can be collected even if its handle sticks out. Umbrellas can also be put out in small designated prepaid bags if they completely fit in the bag.

Picked Up at Your Door Large-Sized Trash by Advance Request 個大ごみ処理券 見本 **Typical Large-Sized Trash** 4-最關係 8.1 Trash that cannot fit in designated prepaid bags for burnable or non-burnable trash is classified as 63.85 large-sized trash. An item that cannot be carried by two persons cannot be collected. Futon Bed Quilts. Carpets **Furniture** Large-sized trash handling tickets can be purchased at designated stores that sell designated prepaid trash bags. **Bicycles Dehumidifiers** Boards, Lumber, Logs Wooden boards should be cut into pieces less than 3 cm thick and 2 meters long. Lumber and wooden rods should be cut into pieces less than 10 cm thick and 2 meters long. How to Put Out Large-Sized Trash Apply for large-sized trash collection service via the designated telephone number, fax number, or the Internet. Designated telephone number for requests: 0258-25-0053 Please make sure to dial the correct Designated fax number for requests: 0258-25-0064 number Online Applications: Use the "E-Application and Registration Service" on the city Website Top>Municipal Administration>City Development>Informatization Use this QR code with a smartphone. **Office Hours** Phone: Monday - Friday 8:30 a.m. - 5:00 p.m. (except for national holidays, substitute holidays, and the year-end and New Year's holidays) Via Fax Applications are accepted on a 24-hour basis all year round. As applications will be confirmed via On the Internet | fax or e-mail (for an Internet application), set up your device so that it can receive the confirmation. **Collection Days** Monday - Friday (except for national holidays, substitute holidays, and the year-end and New Year's holidays) Matters that will be confirmed upon receiving a request Address, name, telephone/fax number, the types of articles, size (length, width, height), and the number of articles *A maximum of five articles can be collected at a time. When accepting your request, the necessary collection charge for each article and the collection date will be confirmed. Purchase large-sized trash handling tickets at a designated store selling designated prepaid trash bags and attach the tickets to each piece of trash. On the morning of the notified collection day, leave your trash with handling tickets attached. Large-sized trash should be put out by 8:30 a.m. on the designated collection day • The trash should be put out at the entrance of a house or at the bottom of the stairs of an elevated-floor-style house. The trash should be clearly visible from the roadside. The trash should be put out near the first-floor entrance of apartment buildings or condominiums. The collection date should be indicated on the handling tickets.

Large-sized trash cannot be collected from inside a house or building.

Large-sized trash with handling tickets attached can be collected even when you are not present.

Handling charges for typical large-sized trash are as follows:

Collection Charges	Large-Sized Trash	
¥200	futon bed quilts, bicycles, strollers, child seats, microwave ovens, heaters, suitcases, etc.	
¥600	chests of drawers (up to 90 cm tall), tables, sofas (without springs), single-beds (without mattresses), etc.	
¥1,000	chests of drawers (over 90cm tall), semi-double/double beds (without mattresses), etc.	

How to Put Out Plastic Containers and Wrapping Materials

Dirty containers should be washed out with water. Empty containers should be put in transparent or translucent bags, and the bags should be tied shut. They should be put out at your assigned trash collection site by 8:30 a.m. on the designated collection day.



Typical Containers and Wrapping Materials

Containers and wrapping materials with this mark can be collected.



It is advised that you take your food trays to collection boxes set up in retail stores or supermarkets.

How to Put Out Glass Bottles, Cans, and PET Plastic Bottles

If they are not clean, they should be rinsed out with water. Glass bottles, cans, and PET plastic bottles should be put together in transparent or translucent bags and tied shut. They should be put out at your assigned trash collection site by 8:30 a.m. on the designated collection day.



* In the Kawaguchi District, glass bottles & cans can be put out together in transparent or translucent bags that are tied shut. PET plastic bottles should be put out separately in another bag.

* If they contain any foreign objects or if they are not clean, put them out as non-burnable trash.

<section-header><section-header><text><text><text><image><image><image><image><image><image>

* Returnable glass bottles are environmentally-friendly glass bottles that can be repeatedly used after being washed.

Returnable glass bottles such as 1.8-liter sake bottles or beer bottles can be returned for a small refund at liquor stores.

Gold/Silvery paper

or supermarkets.

· Processed opaque plastic film-like paper

Heat sensitized paper turns black when friction is

applied. It is usually used as receipt or facsimile paper.

It is advised that you take your milk cartons to collection boxes that are set up in retail stores

How to Put Out Newspapers, Magazines/Flyers, and Cardboard

They should be sorted into three categories (newspapers, magazines/flyers, and cardboard) and tied with paper cords. Put them out at your assigned collection site by 8:30 a.m. on the designated collection day.



Newspapers, Magazines/Flyers, and Cardboard

1

certificates

Toilet paper cores, Plastic wrap rolls, Cylindrical paper containers

Water-proof paper cartons and

Paper products

Stickers

out as burnable trash even though they have the 🔊 mark.

(How to Distinguish Laminated Paper from Others)

A thin film is visible when laminated paper is

slowly torn apart.

Sticker sheets

Water-proof paper products or aluminum foil-coated paper products should be put

How to Put Out Used Clothing and Pieces of Cloth

After making sure that they are in good condition, they should be folded and put in transparent or translucent bags that are tied shut. They should be put out at your assigned collection site by 8:30 a.m. on the designated collection day. Since wet clothing or pieces of cloth cannot be reused, they should only be put out on sunny days.



Typical Used Clothing and Pieces of Cloth (in good condition)

Clothing (except for those padded with natural cotton)

- When putting out used clothing or pieces of cloth, you should think about their condition by judging whether you would want them or not if you yourself were to receive them.
- You can put out underwear, socks, *kimono*, as well as clothing with names written on them.
- Please leave buttons and zippers attached to the clothing.

Pieces of Cloth (only towels, *towelkets*, sheets, and blankets)

· Please do not remove zippers or elastic bands of sheets.



Items that cannot be put out as Used Clothing and Pieces of Cloth

They should be put out as burnable trash.

Stained or torn clothes and pieces of cloth, clothing padded with natural cotton, hand towels, handkerchiefs, fabric and fabric cuttings, curtains, *futon* bed quilts, pillows, cushions, etc. Large-sized clothing and pieces of cloth should be cut into square pieces (maximum 50 cm x 50 cm). If they cannot be cut, they should be put out as large-sized trash.




How are used clothing and pieces of cloth recycled?

- Recyclable-material dealers will collect and send used clothing and pieces of cloth to various parts of Japan and foreign countries.
- · Used clothing will be reused by people in need.
- \cdot Used pieces of cloth will be used to clean up oil in factories or as packing materials.



How to Put Out Twigs, Leaves, and Grass

For collection methods, please refer to "The Calendar of Collection Days for Household Trash and Recyclable Materials."



han



Grass

Fallen leaves and grass free

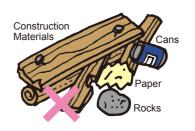
transparent or translucent bags that are properly tied shut.

of soil should be put out in



If sickles, gloves, trowels, or other tools are mixed in with twigs, leaves, and grass, your trash cannot be collected. Please make sure they are separated properly.





Twigs, Leaves, and Grass

Only include trimmed twigs and leaves from your yard or fallen leaves from roadside trees.



Grass and flowers should come only from your yard.



Items That Cannot Be Put Out as Twigs, Leaves, and Grass

- Produce from household vegetable gardens, stems of edamame (green soybeans) and shiso (beefsteak plants), vines, and chestnut burrs should be put out as burnable trash.
- Processed square lumber, wooden rods, plywood, and wooden furniture should be put out as burnable trash or should be picked up as large-sized trash.

We biodegrade our food scraps with a compost bin. Your cooperation is appreciated.



As of April 2020, the trash designation "Hazardous Items" was changed into "Spray Cans, Flammable Items, and Hazardous Items."

Items that can be put out as Spray Cans, Flammable Items, and Hazardous Items

Spray Cans

- Fluorescent Light Tubes
- Batteries • Mercury Thermometers LED Light Bulbs

Portable Gas Cylinders for Cooking

• E-Cigarettes Mobile Batteries

Lighters

• Coin-Type Batteries (Model No.: CR and BR) Small Chargeable Batteries (lithium-ion batteries, nickel-cadmium batteries, and nickel-metal hydride batteries)

How to Put Out Spray Cans, Flammable Items, and Hazardous Items

Hazardous items should be labeled " $\pm f \Sigma$ " (hazardous) in order to distinguish them from other trash. They should be put out at your assigned trash collection site by 8:30 a.m. on the designated collection day.

Emptied Spray Cans, Portable Gas Cylinders for Cooking, Lighters

After being thoroughly used, spray cans and portable gas cylinders for cooking should be punctured (outdoors in a well-ventilated area) to release any remaining gas. Remaining gas may cause spray cans or portable gas cylinders to explode inside trash collection vehicles, causing a fire.





Insert a toothpick or use adhesive tape or a rubber band to hold down the lever

Put them in a transparent or translucent bag, tie it shut, and label the bag "キケン" (hazardous).





Used Batteries, Mercury Thermometers Coin-Type Batteries (Model No. : CR and BR)

The city does not collect button batteries (model numbers starting with SR, PR, or LR.) These items should be put out in collection boxes at certain stores.

Search for stores with collection boxes at the Battery Association of Japan Website. http://www.botankaishu.jp/m/top.php

For information about how to identify coin-type batteries and button batteries, scan the QR code. http://www.baj.or.jp/kind/





How to identify types of batteries

Fluorescent Light Tubes, LED Light Bulbs

Fluorescent light tubes should be put out in their original wrapping materials or they should be wrapped in paper and put out in transparent or translucent bags labeled "蛍光管" (fluorescent light tubes).





Small Chargeable Batteries (lithium-ion batteries, nickel-cadmium batteries, and nickel-metal hydride batteries), E-Cigaretters, Mobile Batteries

Remove the small chargeable battery. Leave e-cigarettes and mobile batteries as they are.

Cover the metal terminal with tape.

Small chargeable batteries (lithium-ion batteries, nickel-cadmium batteries, and nickel metal hydride batteries) can be put in collection boxes at stores such as electronics retail stores or hardware stores.



Search for stores with collection boxes at the JBRC Website. (https://www.jbrc.com/)

These items cannot be put out as Spray Cans, Flammable Items, and Hazardous Items. Wrap these items in paper and put them out as non-burnable trash.

Broken Glass and Ceramics







Q Why should the remaining gas in spray cans, lighters, and portable gas cylinders for cooking be released?

Any remaining gas is very dangerous because it may cause explosions and fire. After thoroughly being used, they should be punctured outdoors in a well-ventilated area to release any remaining gas. Never release any remaining gas indoors.

Recyclable Material Collection at Key Collection Sites

As of February, 2021

Household recyclable materials classified in the designated ten categories will be accepted free of charge if you bring them to one of the designated key collection sites on Saturdays or Sundays. Collected recyclable materials will be reused or recycled.

Collection Hours and Days

Saturdays and Sundays (except for national holidays and the year- end to New Year's holidays), 9:00 a.m. – 12:00 p.m.

Key Collection Sites

Facility Name	Location	Notes
Nagaoka City Environmental Sanitation Center	3-6-1 Kotobuki	
Kibôgaoka Recyclable Material Collection Site	2227-7 Nishizu-machi	
Nakanoshima Branch office	788 Nakanoshima	Closed on the day of the Industry Festival and the day prior to the festival
Koshiji Branch Office	715 Ura	Closed on the day of Ekiden Relay Race and the Koshiji Autumn Festival as well as the days prior to these events
Mishima Branch Office	1261-1 Kamiiwai	
Washima Branch Office	3434-4 Ojimaya	Open only on the fourth Sunday of every month (including national holidays)
Teradomari Branch Office	1977-8 Teradomari Eboshidaira	Sundays only (including national holidays)
The Former Tochio Clean Center	2334-7 Nirebara	

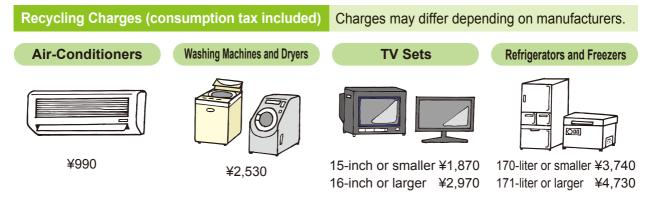
Items for Collection

Items	Specifications	How to Prepare for Collection
Small Electrical Appliances	Length, width, and height should each be a maximum of 50 centimeters (e.g. PCs with liquid crystal displays, digital cameras, etc.) * Air-conditioners, TV sets, washing machines, clothes- dryers, refrigerators, freezers, cooling/warming boxes, dehumidifiers, and electric carpets will not be accepted.	Batteries should be removed. Items should not contain any fuel. Items can be brought in as is or in transparent or translucent bags.
Used Tableware	Ceramic, metal, and glass tableware in good condition (teacups, rice bowls, cups, spoons, etc.) * Tableware with cracks and chopsticks will not be accepted.	Items should be wrapped with paper to protect them. Items should be put in cardboard boxes.
Bags and Belts	Bags and belts in good condition * Hard bags that retain their shape (such as suitcases) will not be accepted.	Bags and belts should be put together in transparent or translucent bags.
Footwear	Shoes and sneakers (not necessarily in a pair) in reason- ably good condition * Rubber boots, wooden clogs, sandals, and long boots will not be accepted.	The soles should be clean. Shoes should be put in transparent or translucent bags.
Used Clothing and Pieces of Cloth	Clean used clothing, towels, sheets, blankets, and <i>towelkets</i> in good condition * Clothing padded with natural cotton will not be accepted.	They should be washed, folded, and put together in transparent or translucent bags.
Used Paper	Newspapers, Magazines/Flyers, and Cardboard	They should be sorted into each category and cross-tied with paper cords.
Glass Bottles, Cans, and PET Plastic Bottles	Glass bottles for beverages and seasonings, cans for beverages and confections, and PET plastic bottles for beverages and seasonings	They should be washed out with water and put together in transparent or translucent bags.
Reusable Glass Bottles	Glass bottles (720 ml, 300 ml, and others) with an "R" mark, brown or green bottles (1.8 liters), and beer bottles	They should be washed out with water. 1.8 liter bottles should have their caps and be put in bags or cardboard boxes to keep them from breaking.
Used Cooking Oil	Used or unused (past its expiration date) vegetable oil such as salad oil or sesame oil * Animal oil, mineral oil, and oil from business sectors will not be accepted.	Solids should be removed and the oil should be put in transparent or translucent containers such as PET plastic bottles with their caps tightly closed. Unused cooking oil should be brought in as is.
Mixed Paper (such as coated paper)	Toilet paper cores, plastic wrap rolls, milk cartons, paper cups, paper plates, photos, etc. * Paper with silvery coating, oiled paper, tissue paper, and stickers will not be accepted.	Cartons and containers should be washed out with water, dried, and put together in transparent or translucent bags.

Trash That Cannot Be Handled by the City

Four Household Electrical Appliances

(Devices Designated by the Act for Recycling Household Electrical Appliances as of December 2012)



How to Dispose of These Four Household Electrical Appliances

①Ask Household Electrical Appliance Retailers or the City's Authorized Trash-Collecting Dealers to collect these items

In addition to recycling charges, there will be collecting and transporting charges. A request to a retailer can be accepted only by the retailer from whom you have purchased the item.

②Bring These Items to Designated Collectors

After checking the manufacturer's name and the model number, purchase a "Household Electrical Appliance Recycling Ticket" at a post office. When purchasing the ticket, there will be an additional handling charge for processing. Take the appliance with the ticket to a designated collector. When taking appliances to a collector, contact the collector in advance.

[Designated Collectors	Phone Numbers	Hours	Closed
	Hôwa Shôji Co. 2474 – 1 Shingumi-machi			Sundays and national holidays (Call about hours on Saturdays.)
	Nihon Tsûun Co. Chûetsu Branch 1 – 4 – 44 Kaname-chô	0258-36-4400		Sundays and national holidays (Call about hours on Saturdays.)

2 Personal Computers

(Devices Designated by the Act for the Promotion of Effective Resource Utilization)

Desktop Computers, Notebook Computers, and PC Displays (Keyboards and printers are not included.)

Collection of Personal Computers and Recycling Charges (consumption tax included)

Classification	Without the recycle mark Products manufactured before September 30, 2003	With the recycle mark Products manufactured after October 1, 2003
Desktop PC, Notebook PC, Liquid Crystal Display (LCD), All-in-One PC with LCD	¥3,300	PC
CRT Display, All-in-One PC with CRT Display	¥4,400	リサイクル Free of Charge

How to Dispose of Personal Computers

For further information, contact the manufacturer or the Personal Computer 3R Promotion Center (https://www.pc3r.jp/ Phone: 03-5282-7685).



3 Others

Trash that cannot be handled by the city is listed below. Do not put out the following items at your trash collection site.

Items	
[Metal Products]	 automobile products (wheels, tire chains, hydraulic jacks, etc.) agricultural machinery • two-wheeled carts devices with engines (grass-cutting/weeding machines, lawn mowers, chainsaws, etc.) fireproof safes • drum cans pieces of iron and steel such as dumbbells steel over 4 mm thick (steel boards, supports, etc.) industrial sewing machines • pumps (including underwater pumps) tubes (5 cm or more in diameter)
Waste Materials fror	n Construction Sites】 ● roof tiles ● bathtubs ● bath furnaces ● washstands/wash basin units ● sinks, etc.
[Tires and Springs]	 automobile tires sofas with springs mattresses with springs pianos piano wires
[Plastic Materials]	• bowling balls • surfboards • polyvinyl chloride pipes (5 cm or more in diameter)
Plastic Materials for	Agricultural Use and Household Vegetable Gardens
	 plastic sheets for greenhouses plastic mulch sheets for agricultural use (Plastic mulch sheets for vegetable gardens can be put in designated prepaid bags for non-burnable trash and brought to the Torigoe Clean Center or the Kotobuki Clean Center after contacting them in advance.)
[Others]	 batteries soil sand rocks concrete items (clothes-drying pole bases, concrete blocks, rainwater drainage boxes, sewer water drainage boxes, gutters, rock weights)

Please Contact

Have the City's Authorized Trash-Collecting Dealers (refer to p.19) collect these items.

Used Oil and Agricultural Agents

When disposing of these materials, please contact retailers or dealers.

Fire Extinguishers

Please check with retail stores, dealers, or manufacturers. Please refer to the Fire Extinguisher Recycling Promotion Center Website. http://www.ferpc.jp/accept/

Motorcycles/Motorbikes

Motorcycles sold in Japan by 16 companies including domestic manufacturers (not necessarily all models qualify) can be recycled through the Two-Wheels Recycle System. [The Two-Wheeler Recycle Call Center] http://www.jarc.or.jp/

Ask the city's authorized trash-collecting dealers (refer to p.19) to collect motorcycles that cannot be recycled.

Nagaoka City Authorized Trash-Collecting Dealers

As of February 2021

Chûetsu Seisô Ltd. collects trash only in the Kawaguchi district. The other dealers collect trash in all of the city's districts except for the Kawaguchi district.

Dealer	Location	*Phone Number	*Fax Number
Akebono Seisôsha Ltd.	55-3 Uryû	42-2560	42-4911
Umezawa Shôten Co.	4-741-13 Inaho	25-2276	25-2234
Katô Sangyô Co.	3-5-22 Shimoyanagi	27-6770	27-8766
Clean System Co.	2342-5 Raikôji Kô	92-2517	92-5102
Takahashi Seisô Sangyô Ltd.	106 Washima Nakazawa Kô	74-2433	74–2978
Chûetsu Seisô Ltd.	546 Ushigashima, Kawaguchi	81-5670	82-2637
Teradomari Total Service Ltd.	651-1 Teradomari Kijima	(0256) 97-3993	(0256) 98–5770
Tochio Seisôsha Co.	2883-5 Kitanigoro	53-5013	53-5013
Tochio Daiichi Seisôsha Ltd.	1-4-7 Yachi	53-5024	53-5024
Hanazono Service Co.	354-3 Fukumichi-machi	29-1122	29—1962
Marukyô Co.	3039-5 Takami-machi	24-0700	25-2133
Maruhatsu Sangyô Ltd.	5290 Yoita Otsu, Yoita-machi	72-2123	72-2774
Mitsuwa Co.	1276-1Nakazawa-machi	35-7362	35-9903
Yamasei Corporation Ltd.	3373-1Yamakoshi Mushigame	59-2304	59-2305

* Area Code: 0258 (except for Teradomari Total Servise Ltd.)

Your trash shows what you are.

Put out trash and recyclable materials separately at the assigned collection site if the designated collection days of these items are the same.

You are required to follow the city's rules for putting out trash and recyclable materials.

- You should use the assigned trash collection site in your neighborhood. You can put out your trash only at the trash collection site in your neighborhood and not at other neighborhoods' sites.
- You are required to put out trash and recyclable materials by the designated time on the designated days for your neighborhood.

Please put out your trash and recyclable materials by 8:30 a.m. on the designated collection days. Please put out your trash and recyclable materials only on the designated days.

• It is advised that you keep trash collection sites clean and neat.

Only trash that is properly separated and put in designated prepaid bags for food scraps, burnable trash, or non-burnable trash can be collected. You are required to follow the city's rules for trash collection. Trash bags should be properly tied shut in order to prevent the contents from scattering.

For further information about how to put out trash and recyclable materials, feel free to contact the following offices.

Contact Offices (Please make sure to dial the correct number.)

Nagaoka District	Environmental Management Division Department of Environment	2 24-2837	Fax: 24—6553
Nakanoshima District	Citizens' Service Division Nakanoshima Branch Office	☎61-2014	Fax: 61-2030
Koshiji District	Citizens' Service Division Koshiji Branch Office	2 92-5905	Fax: 41-3731
Mishima District	Citizens' Service Division Mishima Branch Office	☎42-2246	Fax: 42 -2154
Yamakoshi District	Citizens' Service Division Yamakoshi Branch Office	☎5 9−2332	Fax: 59 -2331
Oguni District	Citizens' Service Division Oguni Branch Office	2 95-5900	Fax: 95-5914
Washima District	Citizens' Service Division Washima Branch Office	☎74-3113	Fax: 74-3500
Teradomari District	Citizens' Service Division Teradomari Branch Office	☎75-3113	Fax: 75—2238
Tochio District	Environmental Sanitary Division Tochio Branch Office	☎53-2477	Fax: 51—1315
Yoita District	Citizens' Service Division Yoita Branch Office	☎ 72-3160	Fax: 41-5787
Kawaguchi	Citizens' Service Division Kawaguchi Branch Office	☎89-3112	Fax: 89-3430
URL https://v	www.city.nagaoka.niigata.jp	* A	rea Code: 0258

[E-mail] kankyogy@city.nagaoka.lg.jp